### **SUMMARY**

- 1. Important things to know about the visa & residence permit
- 2. Apply for your visa and/or residence permit online
- 3. Visa/residence permit application document checklist
- 4. FAQs

# IMPORTANT THINGS TO KNOW ABOUT THE VISA & RESIDENCE PERMIT

### - What is the difference between a visa & a residence permit?

Visa	Residence permit
Required for some nationalities but not all	Required for all non-Swiss nationals
Delivered by Swiss representations overseas (embassy or consulate)	Delivered by cantonal authorities. In Geneva: Office cantonal de la population et des migrations – OCPM
Valid for 1-3 months Attached to a blank page in your passport	Separate document, valid for 12 months renewable yearly until the end of study programme
Allows you to enter Switzerland Does not allow you to live in Switzerland	Allows you to enter Switzerland and live in the canton that delivered it

### - Who needs to apply for a visa?

Please consult the <u>Swiss State Secretariat for Migration (SEM)</u> website to check whether your nationality requires a student visa.

Nationality	Need student visa	Need residence permit
EU/EFTA Non-EU/EFTA, but qualify for visa waiver	No	Yes, prepare and submit <u>online</u> now
Non-EU/EFTA, no visa waiver	Yes	Yes, prepare and submit <u>online</u> now

### - When to apply and how long does it take?

Visa applications take 3-5 months to be processed. Be sure to submit your application no later than May. We advise you to start the process at the earliest, for a smooth and stress free experience! If you haven't received a response until mid July, you can contact the admission team with your tracking number and we can try to enquire.



### APPLY FOR VISA AND RESIDENCE PERMIT ONLINE

#### PLEASE READ CAREFULLY BEFORE APPLYING ONLINE

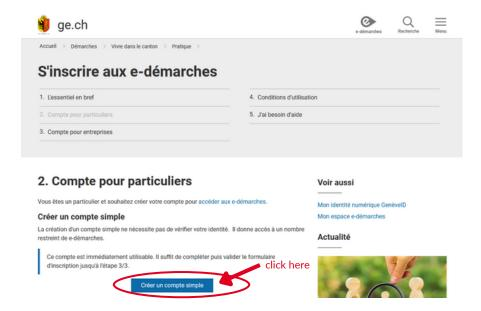
Please note that our admission team maintains continual communication with the Geneva cantonal authorities and that the following new online application process has received endorsement from the OCPM (Cantonal Office for Population and Migration – the Geneva immigration authorities). You may come across inconsistent information on the website of the Swiss representation in your home country; however, the information provided here should be regarded as reliable. For any additional enquirers, please do not hesitate to contact us at <a href="mailto:admission@graduateinstitute.ch">admission@graduateinstitute.ch</a>.

\*IMPORTANT\*: If you have already started the visa procedure with an embassy, please do not apply online as it will create duplicates and administrative errors.

-----

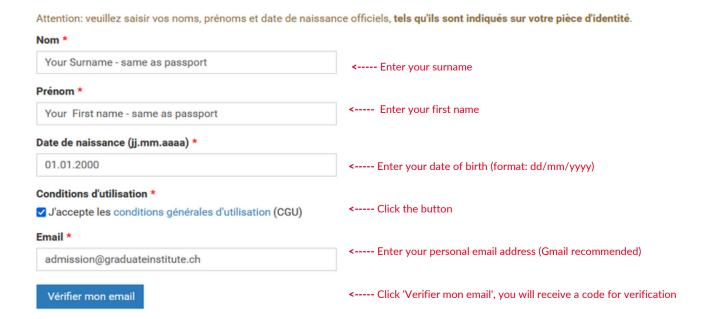
As the OCPM website is only available in French, we recommend that you use your browser's builtin translator to help you with the application process.

## STEP 1 - CREATE A "SIMPLE DIGITAL ACCOUNT" (E-DÉMARCHES) ON THE OCPM WEBSITE https://www.ge.ch/acceder-aux-e-demarches/compte-particuliers



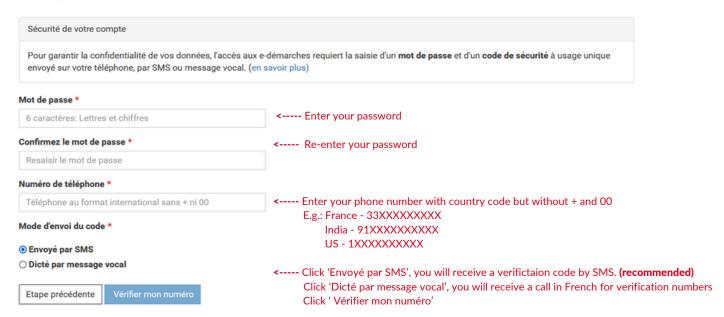
For this online registration, you only need to provide your phone number and a valid email address. Enter the following information and follow the steps to register.





After email verification, you need to setup your password and verify your phone number.

### Sécurité



You will receive a confirmation email from OCPM once your account is created. If the website asks you for a AVS number, please close the tab and ignore it.



#### STEP 2 - CLICK THE LINK BELOW TO APPLY FOR YOUR STUDENT RESIDENCE PERMIT

https://www.ge.ch/demander-permis-sejour-etudiant





You will arrive on another page, scroll below to bottom of page. Click "Accéder au formulaire de demande en ligne" (access the online form).



Then, enter your digital account ID and password, and you will find an **English version** of the form at this stage.

#### STEP 3 - FILL OUT THE RESIDENCE PERMIT APPLICATION FORM

Follow the steps to fill out the form, upload the required documents, pay the residence permit application fee and submit your application.

You can find the flowchart for more detail information at the end of this guideline document.



### **DOCUMENTS CHECKLIST**

### **EU/EFTA NATIONALS** □ Colour copy of a valid identity document; □ 1 passport-size photo; □ Proof of enrollment in school (our admission attestation); □ Evidence of financial means and/or proof of support (form O if your guarantor resides in Switzerland); □ In case of subletting or renting accommodation in Geneva from a third party, an attestation from the landlord established according to form AL (with a copy of the main lease and a copy of the landlord's identity document); □ Copy of the departure certificate from the canton of origin, if you have previously resided in another Swiss canton. NON EU/EFTA NATIONALS OR QUALIFIES FOR A VISA WAIVER □ Colour copy of a valid identity document; □ 1 passport-size photo; □ Proof of enrollment in school (our admission attestation); □ CV/resume and letter of motivation indicating your intentions upon completion of studies; □ Study plan indicating the number of weekly class hours, schedules, details of subjects and programme, total duration of studies, as well as the degree targeted from our website; □ Written commitment to leave Switzerland at the end of the planned studies □ Evidence of financial means and/or proof of support (form O if your guarantor resides in Switzerland); □ In case of subletting or renting accommodation in Geneva from a third party, an attestation from the landlord established according to form AL (with a copy of the main lease and a copy of the landlord's identity document); □ Copy of your higher education degree diploma(s); □ Plans of internships or employment (if applicable); □ Extract of your criminal record (if easily available); □ Copy of the departure certificate from the canton of origin if you have previously resided in



another Swiss canton.

### **FAQs**

## 1. What is the difference between online registration with OCPM and applying through the embassy in your country?

The online process with OCPM will be easier; with your initial registration, your file is automatically reviewed for visa and residence permit. When you arrive in Geneva, you do not need to re-submit all the documents to complete your residence permit procedure. However, if you apply for your visa through the embassy, you will need to start a new residence permit application.

2. I have started an application with my embassy, but can I register with OCPM now?

If you have already started the procedure with an embassy, please **DO NOT** use OCPM online form as it will create duplicates and administrative errors.

3. I cannot receive an SMS code to activate my OCPM account, what should I do?

If you cannot receive an SMS code in your country, you can try to receive a phone call (unfortunately the verification code is only spoken in French) or apply for your visa through the local embassy.

4. I am an EU/EFTA national, I do not need a visa, can I apply for the residence permit later?

EU/EFTA nationals can apply for a residence permit maximum 3 months before arrival, no later than 14 days after arrival. It is IMPORTANT to mark your address in Geneva and the exact date of arrival on your application form, as the OCPM will send the subsequent communication directly to that address on the date that you indicated in the form.

5. I do not have my accommodation finalised. What should I give as an address in Switzerland?

You can have a temporary address during the application. It can be a hotel booking or confirmation from the residence you have applied for. However, make sure to notify the OCPM if you change your address, because all communication from the OCPM will be postal.

6. What documents to submit as evidence of financial means and/or proof of support?

Proof of financial means: ideally, approx. CHF 2,000 per month. For example: bank statements; scholarship letter, if any; proof of any loans and available savings; letter from a guarantor or parent, stating that s/he will assist you financially during your studies (dated and signed); any paid employment plans.



### 7. What is the cost of the OCPM online application?

• EU/EFTA nationals: CHF 65

Non-EU/EFTA nationals: CHF 95

This cost is only for your permit application, you will need to pay additional fees for a biometric appointment after your arrival, <u>if applicable</u>.

### 8. How to answer the following questions on the OCPM application form?

Course end date => Please indicate the same date on your admission attestation letter Courses taken in capacity as an intern / external => Please choose 'External'

### 9. I haven't received any email confirmation from OCPM, is my application complete?

Once you submit your online application, you will receive an automatic email from OCPM, which means your application was received. It is normal not to receive further communications from OCPM within 3 months. What we can do is be patient and wait. If you have any doubts about your visa/permit application, please do not hesitate to send an email to <a href="mailto:admission@graduateinstute.ch">admission@graduateinstute.ch</a>.

### 10. What are the final steps for the residence permit when I arrive in Geneva?

It is mandatory to announce your arrival to OCPM within 14 days of arrival. Subsequently, you will receive a letter by post to arrange a biometric appointment. Following this appointment, your residence permit card will be delivered to you by post within 2 weeks. The entire process usually takes 1-3 months from the time of your arrival in Geneva.

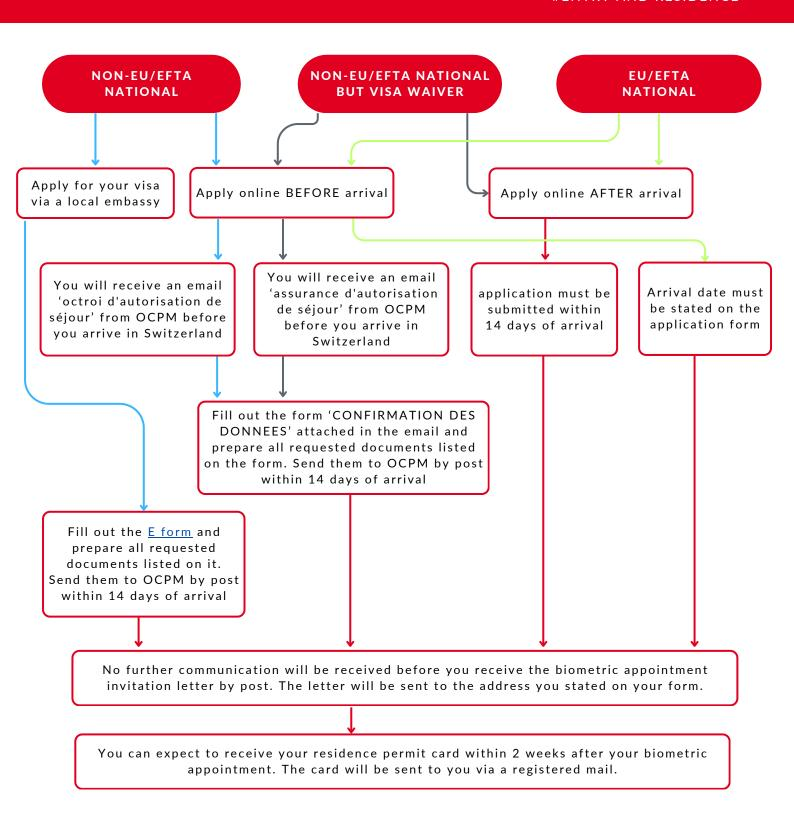
### 11. Who qualifies as a 'non-EU/EFTA national but visa waiver' applicant?

If you possess a passport from any of the following countries: Australia, Japan, Singapore, Malaysia, Sultanate of Brunei, New Zealand, Andorra, Monaco, San Marino, Vatican and Great Britain.

12. I am a non-EU/EFTA national, but I have a valid Schengen 'visa C' on my passport or my nationality allow me to travel to Switzerland less than 90 days. Can I come to Switzerland without a student visa and apply for my student residence permit directly after arrival?

If you are already in Switzerland, you can apply for your residence permit via OCPM online application form, OCPM will decide if they accept your file. The application procedure is same as an EU/EFTA national applicant. However, we do not recommend this way due to the uncertainty of being granted a residence permit.





#### **OCPM OFFICE**

Office cantonal de la population et des migrations Case postale 2652 1211 Genève 2

### **BIOMETRIC CENTER**

ARCenter
2 route de Peney
1214 Vernier

